

# Safety device with multiple function: DG91UA

# Type DG91UA for torch side protection

The safety device DG91UA according to DIN EN ISO 5175-1:

- avoids dangerous gas mixtures by a gas non-return valve (NV)
- stops flashback through flame arrestor (FA)
- a dust filter protects the gas non-return valve against contamination
- every safety device is 100% tested
- all metal components in brass 2.0401 / spring 1.4310

# Safety elements of the IBEDA Safety device DG91UA:

- Gas non-return valve
- FΑ Flame arrestor

#### **Additional features:**

DF **Dust filter** 







# Maintenance:

The safety devices are to be tested by a qualified and authorised person at regular intervals according to country specific regulations. The safety device is to be tested for gas tightness, gas flow and gas return at least once a year.

We would be pleased to offer you the flashback arrestor testing unit model PVGD.

It is not allowed to open the safety devices.

	•								
Technical Data:									
Gas types:	Acetylene (A)	Hydrogen (H) Industrial gas (C)		M) O	xygen	(O)	Compressed Air	(D)	
Working pressure:	0,15 MPa 1,5 bar	0,40 MPa 4,0 bar	0,50 MPa 5,0 bar		2,5 MPa 25 bar		2,5 MPa 25 bar		
Cracking pressure:	50 mbar position-independent								
Gas temperature:	-20°C up to +70°C (Oxygen -20°C up to +60°C)								
Ambient temperature:	-20°C up to +70°C								
<b>Threads:</b> EN 560 ISO / TR 28821	G3/8LH G1/2LH M16x1,5LH UNF9/16-18LH UNF5/8-18LH UNF7/8-14LH				G1/4RH G3/8RH G1/2RH M16x1,5RH UNF9/16-18RH UNF5/8-18RH UNF7/8-14RH				
Measure and weight:	sure and weight: diameter:		length:			weight:			
	32,0 mn	n	128,0 mm			439,0 g			
Applications:									
Process:	welding		cutting			heating			
	up to 30 n	nm	up to 700 mm			> 100 mm			

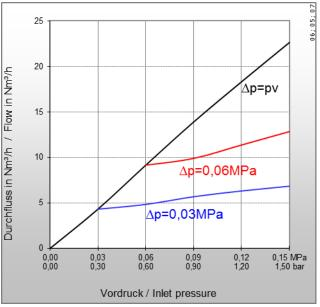
Other materials, surface finishing, gas types and additional connections available on request.

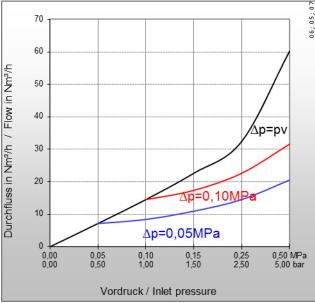
The working pressures approved by the UL are different to what is stated above.

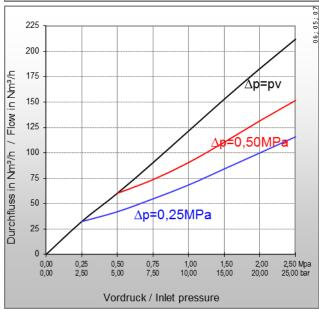
Further information in this regard can be provided on request











# Type: DG91UA

#### Flow rates [air]:

pv = Primary pressure

ph = Secondary pressure

 $\Delta p$  = Primary pressure minus Secondary pressure

# **Conversion Factors:**

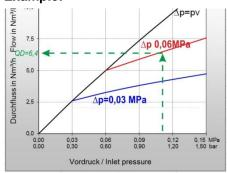
0,1 MPa = 1 bar = 100 kpa = 14,504 psi

 $1 \text{ m}^3/\text{h} = 35,31 \text{ cu ft/h}$ 

	Α	Н	Р	М	М	0	Е	L
QG ►	C <sub>2</sub> H <sub>2</sub>	$H_2$	$C_3H_8$	CH <sub>4</sub> +C	CH <sub>4</sub>	$O_2$	$C_2H_4$	$C_3H_6$
F	1,2	3,8*	0,90	1,25	1,4	0,95	1,02	0,92

\* Conversion factor 2.5 for devices comprising a flame arrestor The conversion factor for free flow is 3.8. (Reference: BAM report 220, D. Lietze)

#### **Example:**



$$QG = QD \times F$$

QG  $\triangleright$  A = 6,4 x 1,2 = 7,68 m<sup>3</sup>/h C<sub>2</sub>H<sub>2</sub>

QG = flow / gas type

F = conversion factor

QD = flow / air

# Certification / Technical Standards / Rules

BAM Federal Institute for Materials Research and Testing, UL Underwriters Laboratories Inc., DGUV employer's liability insurance association rules and regulations, DVS German Association for Welding, Cutting and Allied Processes, TRBS German Technical rules for operation safety.

# Standards/ Approvals

Company certified according to ISO 9001:2015 and ISO 14001:2015, CE-marking according to: Pressure Equipment Directive 2014/68/EU

(Subject to change without notice)

